Antennas system ATC S 05



ATC S05 consist of four transceiving sections designed and tuned in order to provide an even coverage of VHF and UHF bands. The antenna is enclosed in a tube made of plastic and covered with varnish resistant to environmental influences and UV radiation.

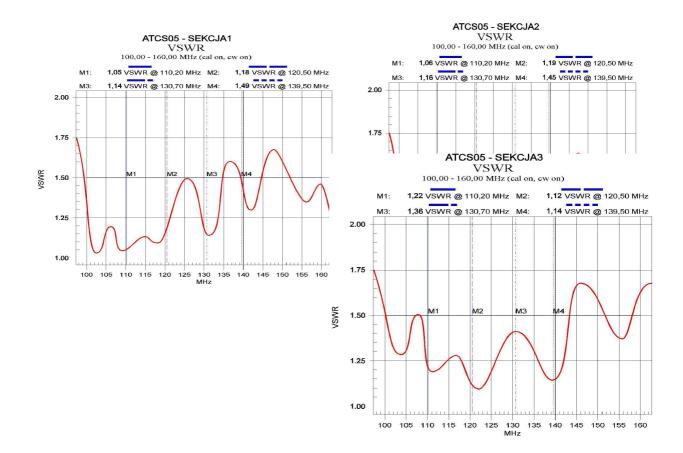
The top of antenna is equipped with LED obstruction light. In the bottom part there are connectors for feeding lines and power supply. The construction and location of all sections provides an adequate level of attenuation of crosstalks during simultaneous operation of two radio stations.

Antenna is equipped with the anti-freezing system preventing the mounting of thick layer of ice which might impede operation in UHF band and reduce the resistant to wind.

| ELECTRICAL | | | | |
|------------------------------|------------------------|--|--|--|
| Gain for VHF | 0,0 dB/ 2,15 dBi | | | |
| Gain for UHF | 0,0 dB/ 2,15 dBi | | | |
| Horizontal radiation pattern | Omnidirectional | | | |
| Impedance | 50 Ω | | | |
| Antenna type | discone, colinear | | | |
| VSWR | <1.8 @ VHF, <1.8 @ UHF | | | |
| VHF range | 116 - 136 MHz | | | |
| UHF range | 200 - 400 MHz | | | |
| Number of UHF sections | 2 - 5 | | | |

| Maximum power | 500 W | | |
|-----------------------------------|---------------------------------|--|--|
| Polarization | vertical | | |
| Supply of obstruction light | 12V / 0,6A | | |
| Obstruction light | Red , 32 Cd | | |
| Horizontal radiation pattern code | 000ND00 | | |
| (H-plane) | (CEPT Recommendation T/R 25-08) | | |
| Vertical radiation pattern code | 040DE00 | | |
| (E-plane) | (CEPT Recommendation T/R 25-08) | | |
| MECHANICAL | | | |
| | N, 7/16 | | |
| Connector | N, 7/16 | | |
| Connector Material | N, 7/16 Aluminium, | | |

| Total weight | 65 kg | | |
|-----------------------------------|-------------------------------------|--|--|
| Lightning protection | Lightning rod on the top of antenna | | |
| Dimension of base | 767 x 767 mm | | |
| Total dimension (diameter/height) | 315/5000 mm | | |
| Packaging | Carton box | | |
| Warranty period | 12 months | | |
| Wind speed | 40 m/s | | |
| CLIMATIC CONDITIONS | | | |
| Range of temperature | -40°C ÷ +70°C | | |
| Humidity | ≤ 100% at +40°C | | |

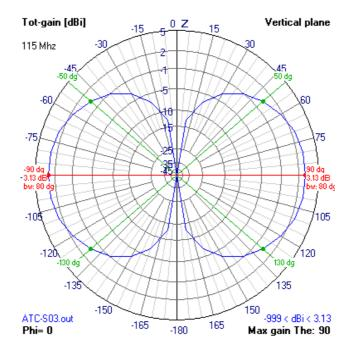


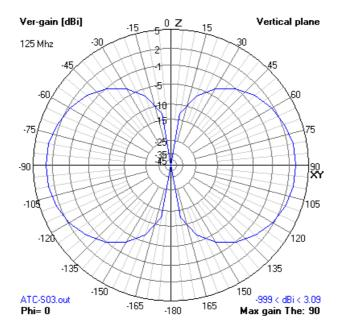
VSWR of ATC S 05 system, VHF section

1.75 M1: 1,34 VSWR @ 250,00 MHz (cal on, cw on) M1: 1,34 VSWR @ 250,00 MHz M2: 1,39 VSWR @ 282,00 MHz M3: 1,37 VSWR @ 313,00 MHz M4: 1,38 VSWR @ 337,00 MHz 2.00 1.75 1.75 1.25 1.00 220 235 250 265 280 295 310 325 340 355 370 385 400

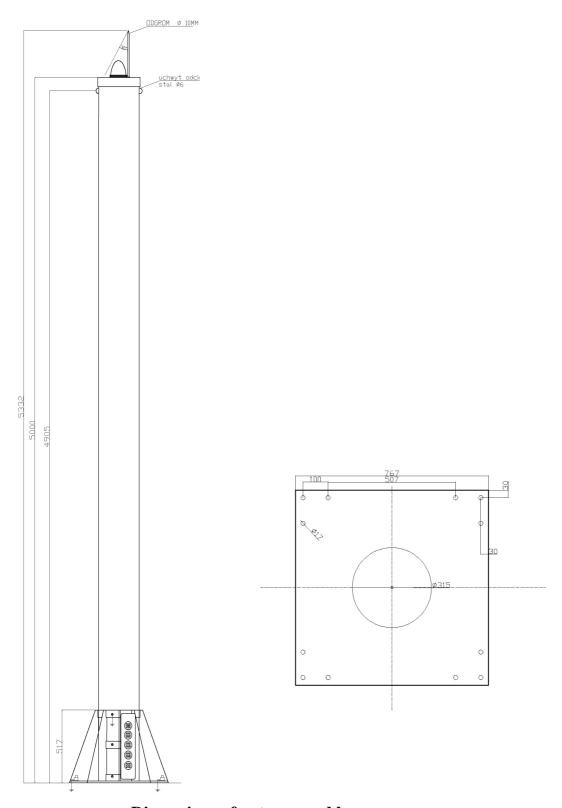
ATCS05 - SEKCJA4

VSWR of ATC S 05 system, UHF section





Vertical radiation patterns of ATC S05



Dimensions of antenna and base





P.U.P. Net-Com

41-902 Bytom, ul.Piekarska 102/7 tel./fax (32) 282-68-21, 0601-22-08-97

www.net-com.bytom.pl e-mail: biuro@net-com.bytom.pl

P.U.P. NET-COM 2008 wszelkie prawa zastrzeżone